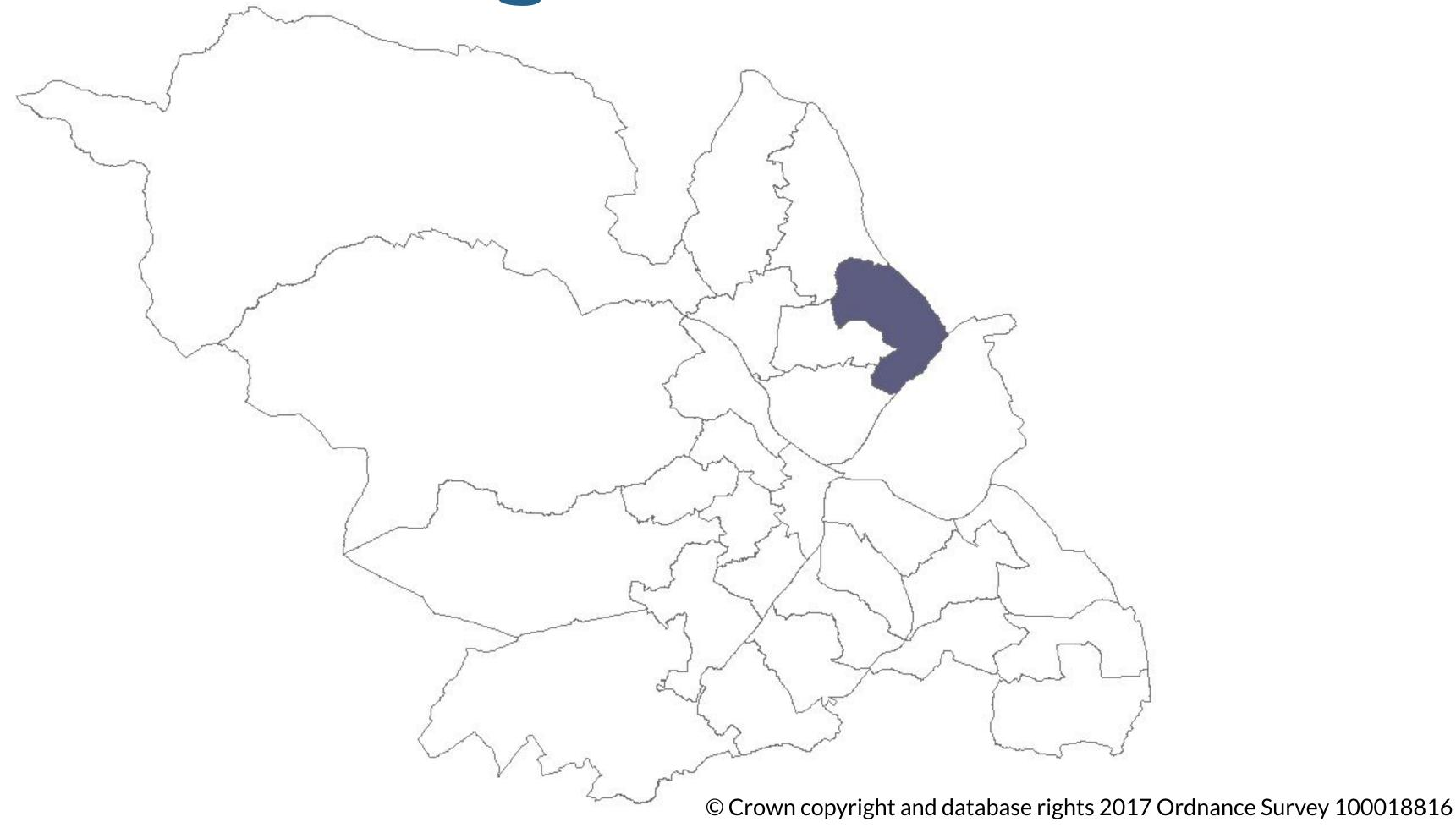
Shiregreen and Brightside Ward Last

Last updated: October 2017



Population: 21,607*

*2016 Mid-year population estimate, ONS

Neighbourhoods:

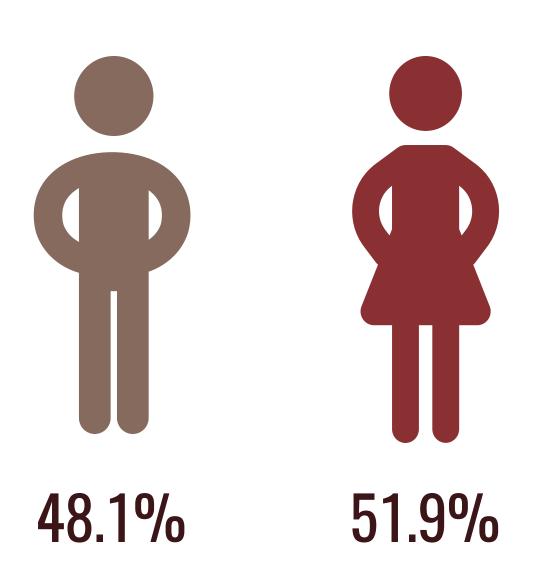
* only a very small area of this neighbourhood falls within the boundary of this ward

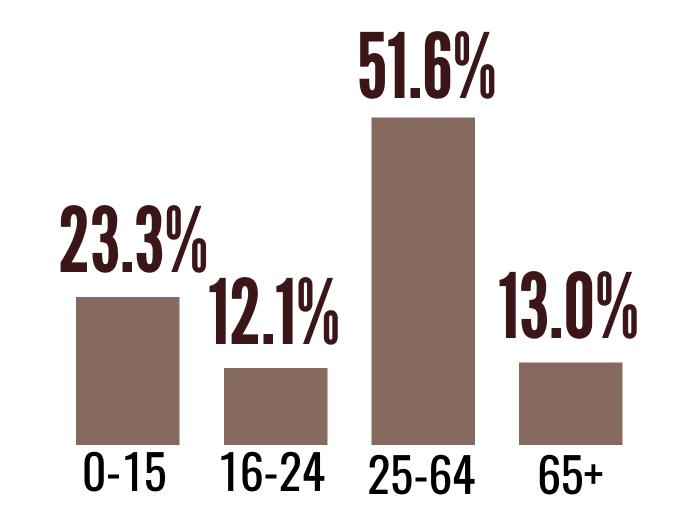
Brightside Firth Park* Fir Vale*

Flower*
Old Parson Cross*
Shiregreen

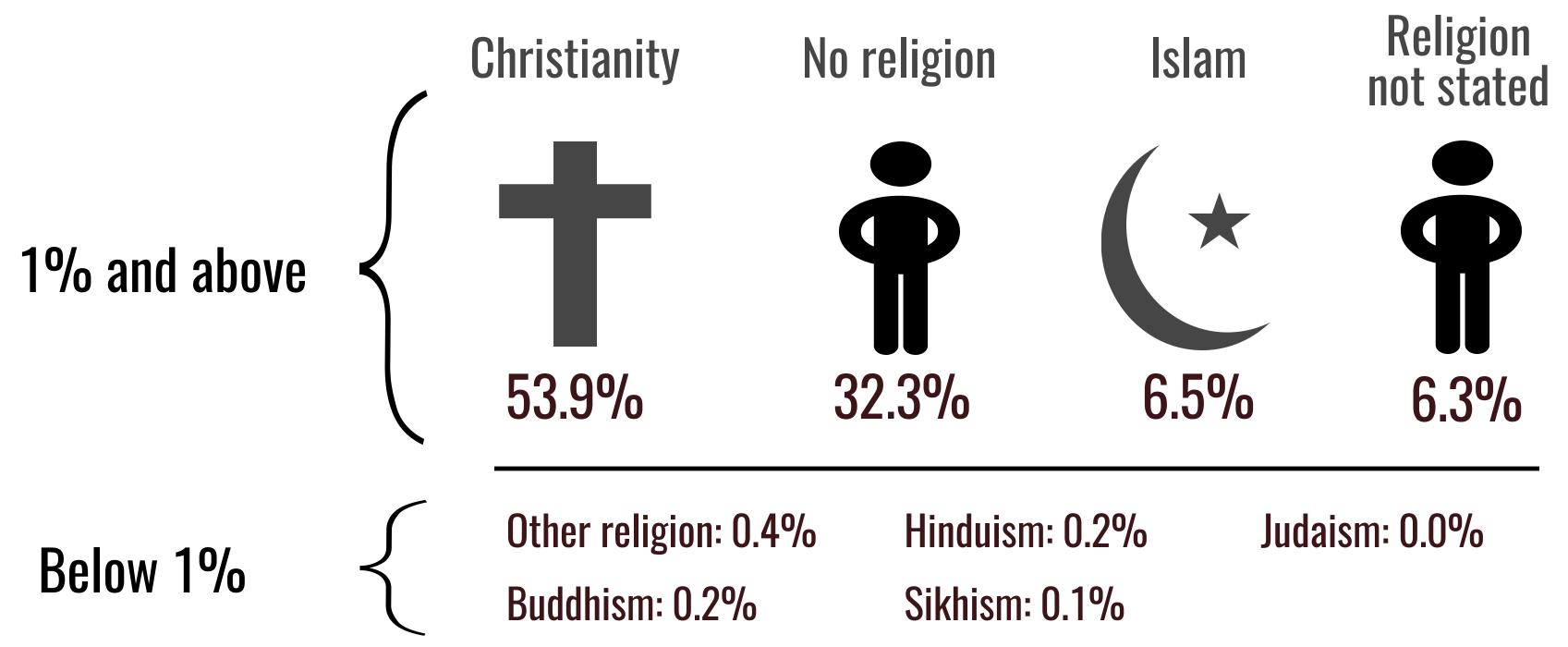
Stubbin / Brushes*
Tinsley*
Wincobank

What the 2011 Census tells us about Shiregreen and Brightside Ward Age





Religion and belief



Ethnicity

18.7%

BME population as a percentage of the ward

Source: 2011 Census, ONS




3.0%

Of the ward's school population is Roma

Source: SCC 2017

0.4%

Residents born abroad who have lived in the UK for less than 2 years



3.1%

Residents born abroad who have lived in the UK for more than 10 years

Source: 2011 Census, ONS

Households

Households

Persons per household

Older people living alone

Household Composition

One person household

Couple without dependent children

Couple with dependent children

Lone parent

'Other' household

Student Household







Source: 2011 Census, ONS

960 Privately rented properties

270 Private lettings £516 Average monthly in 2016/17

Source: 2011 Census, ONS

Economic Activity

62.9% Economically Active

37.10/6 Economically Inactive Source: 2011 Census, ONS

192 Number of Higher Education students

Source: SCC 2016

Top 3 Occupations

16.7% Elementary Occupations

13_6% Skilled Trades

13.40/6 Caring, Leisure, and Other Service

Top 3 Industries

29.3% Public Administration, Education and Health

23.8% Distribution, Hotels, and Restaurants

12.7%

Manufacturing

Source: 2011 Census, ONS

Services in Shiregreen and Brightside Ward

Health Services

- **5** Pharmacies in the ward
- Dental practices in the ward

- GP practices in the ward
- Opticians in the ward

Care and Support services provided

526

Children and Young People's Multi Agency Support Team (MAST) requests for service in 2016-17

830 Hours of home care commissioned by SCC Adult Social Care per week

Source: SCC 2017

Health and Wellbeing

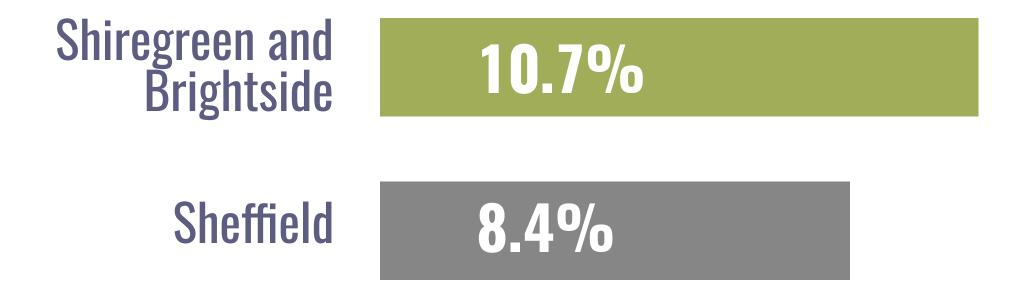
Maternal Health

Breastfeeding 6-8 weeks after birth

2014/15 37.4%
2015/16 36.8%
2016/17 36.6%

Childhood Obesity

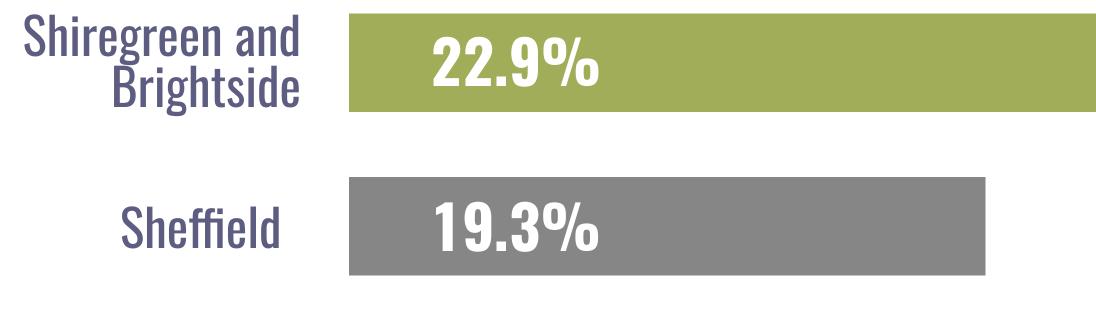
Percentage of Children in Reception Year (4-5 years old) who are obese



Babies born weighing less than 2.5kg

Source: SCC 2017

Percentage of Children in Year 6 (10-11 years old) who are obese



Source: SCC 2016

Life Expectancy (2011-15)

Men 76.6 years

Women 83.4 years

Deaths under 75 years (rate per 100,000 people, 2011-15)

Men 577.2 Women 348.6

Source: SCC 2017

Healthy Lifestyles (adults)

29.3% have smoked cigarettes in the past year

18.70/o drink alcohol 2 or 3 times a week

52.1% do not exercise

29.5% eat 5 portions of fruit and veg a day

Source: Experian Mosaic 2015

Death rate per 100,000 people

Smoking Attributable Conditions

Shiregreen and Brightside 392.6
Sheffield 304.9

Alcohol Attributable Conditions



Source: SCC 2016

Deprivation and Poverty

6th

Most deprived ward in Sheffield (out of 28)

£21,840

Median Household Income

Source: Indices of Multiple Deprivation 2015

Source: Experian Mosaic 2015

55.3% of 2 year olds in the ward are eligible for Free Early Learning

28.2%

of children receive Free School Meals

Source: SCC 2017

Household Income Bands of working age households*

<£10,000	12.6%	970 Househ	olds
£10,000 - £14,999	12.3%	945 Households	
£15,000 - £19,999	15.9%	1,219 Households	
£20,000 - £24,999	17.9%		1,370 Households
£25,000 - £29,999	11.9%	912 Household	ds
£30,000 - £39,999	18.4%		1,408 Households
£40,000 - £49,999	7.1%	547 Households	
£50,000 - £59,999	2.9% 219	Households	
£60,000 - £74,999	0.9%	66 Households	
£75,000 +	0.2%	12 Households	

^{*} not all households in Sheffield have been captured by Experian Mosaic


Source: Experian Mosaic 2015

Education

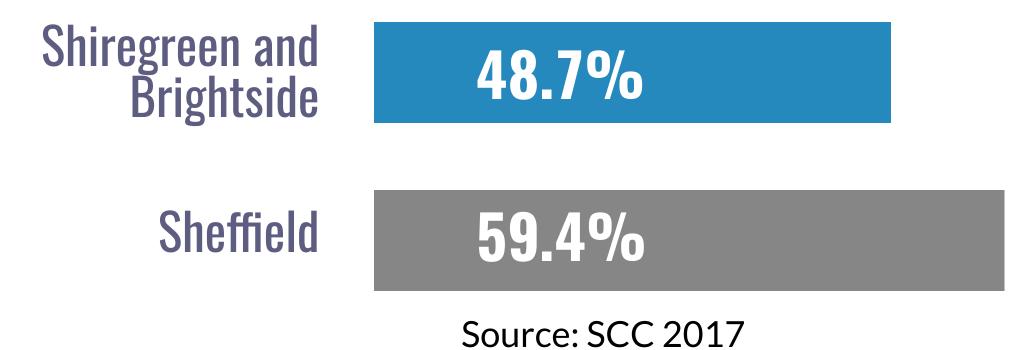
95.3% Primary School Attendance in 2016 (95.2% in 2015)

93.4% Secondary School Attendance in 2016 (93.1% in 2015)

Percentage of pupils reaching the expected standard of reading (2016)



Percentage of pupils achieving grade C or above in English and Maths at Key Stage 4 (GCSE)



Community Safety

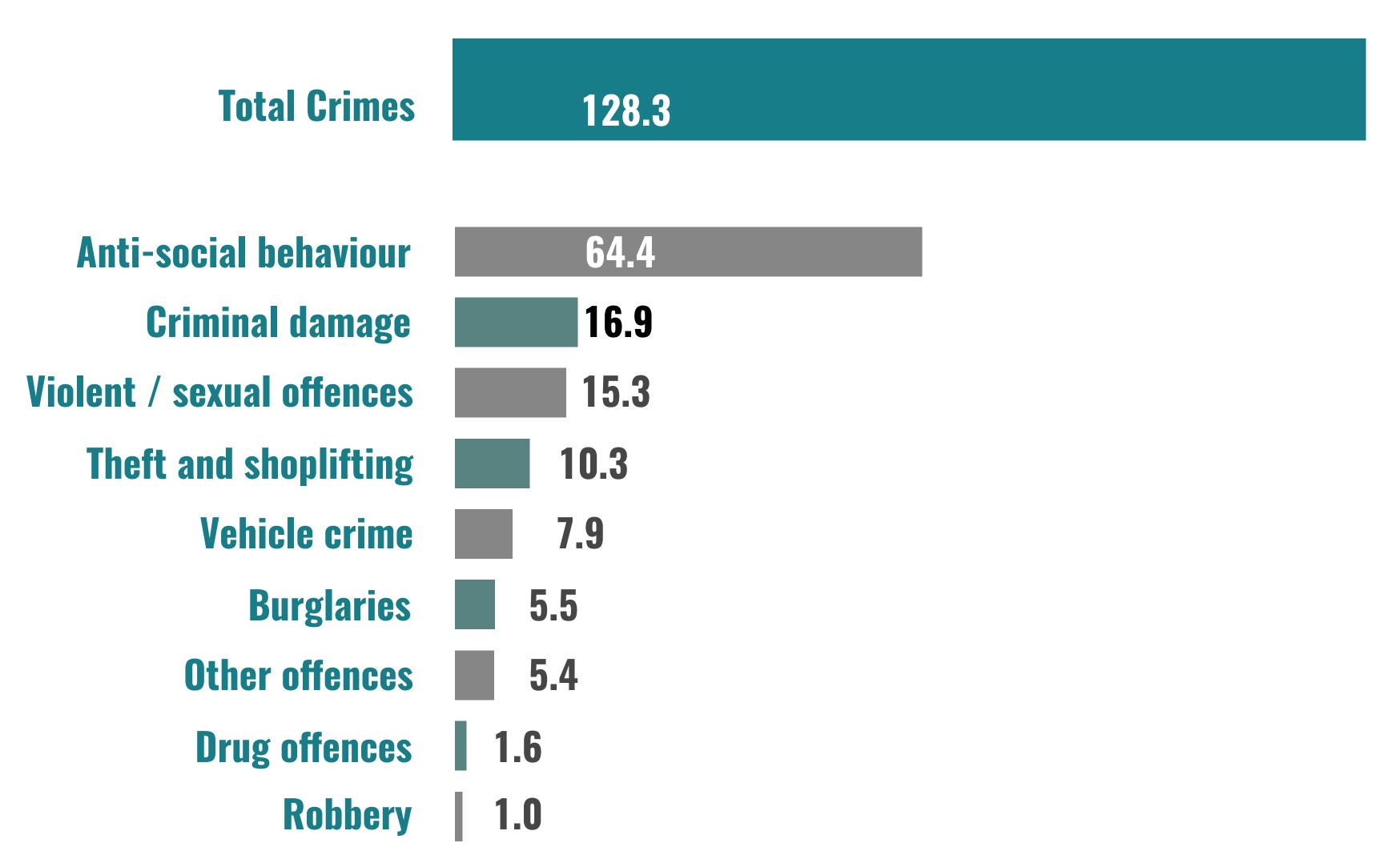
People killed on roads in Shiregreen and Brightside between 2013 and 2016

29

People seriously injured on roads in Shiregreen and Brightside between 2013 and 2016

Source: Department for Transport 2017





Source: Police.UK 2017